

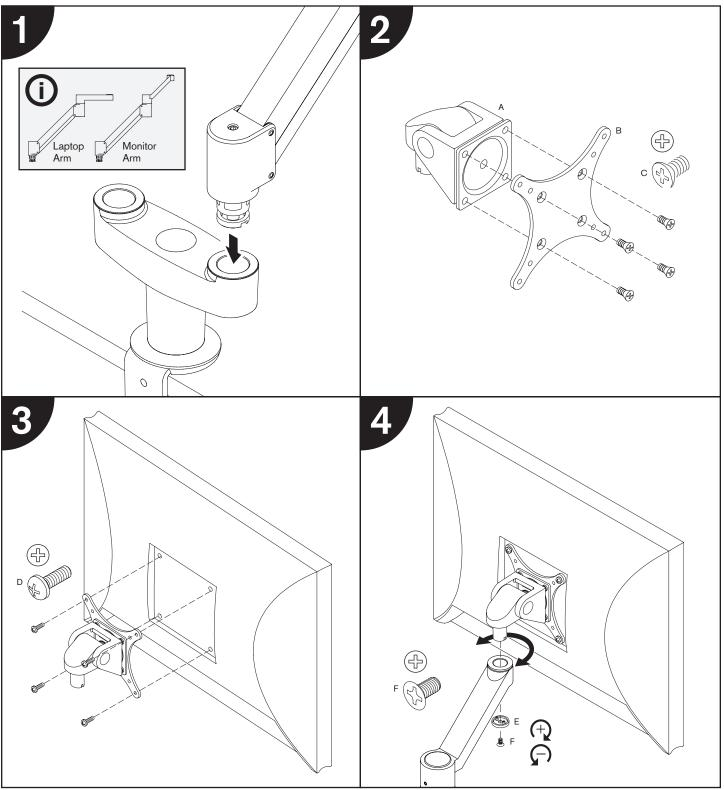
innovative <u>design</u> works



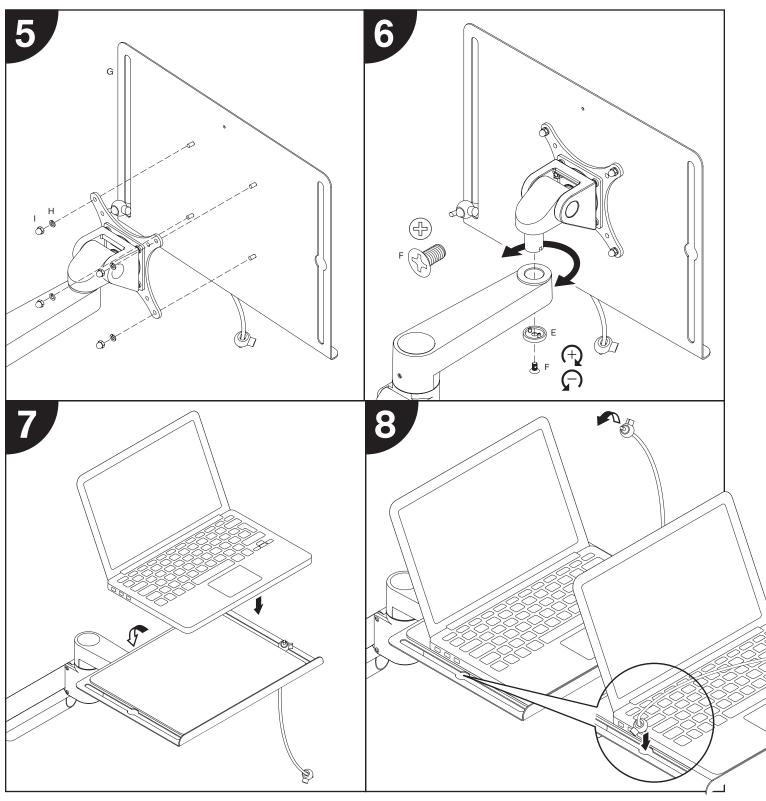
Innovative Ergonomic Solutions companies

www.team-ies.com

## **MODEL 7050** Installation Instructions

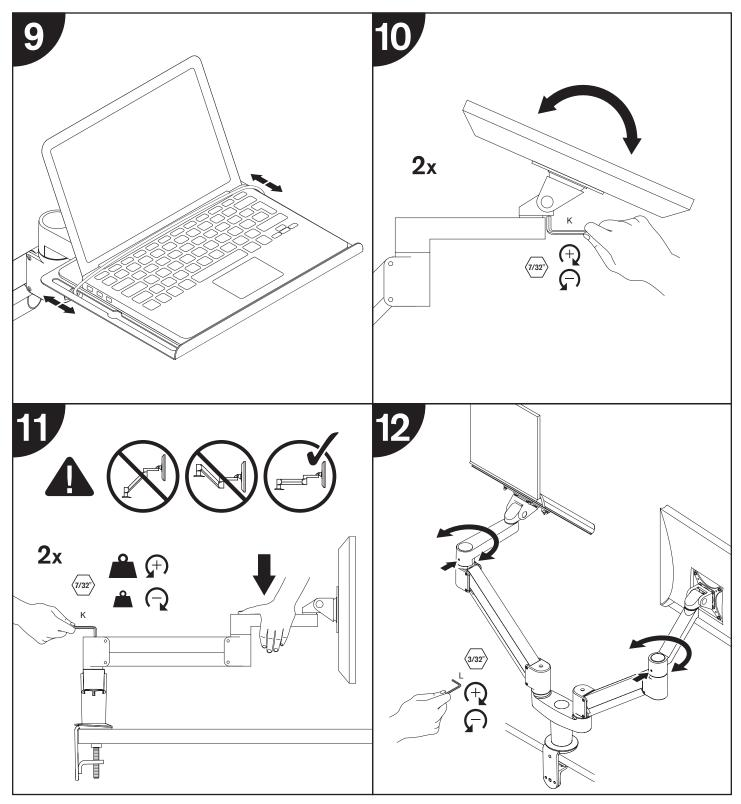


team-ies.com 800.524.2744

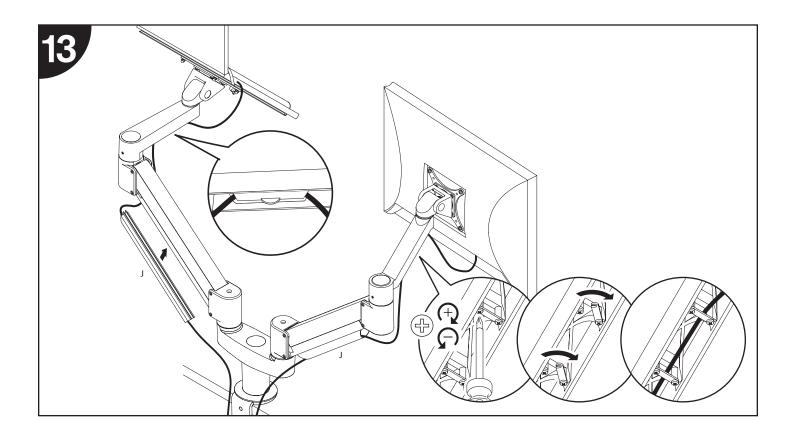


team-ies.com 800.524.2744

PAGE 2 OF 6

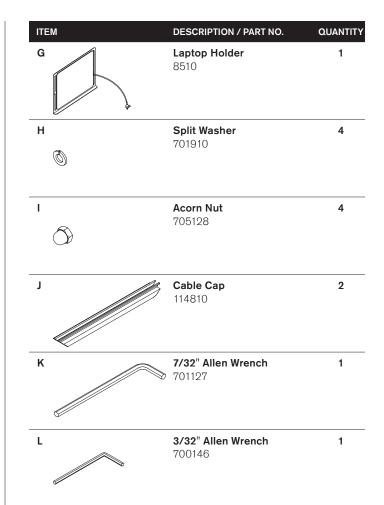


team-ies.com 800.524.2744



## MODEL 7050 Parts List

ITE	EM	DESCRIPTION / PART NO.	QUANTITY
A		<b>Monitor Tilter</b> 405397	2
В		<b>75/100mm VESA® Adapter Plate 2</b> 105587	
С		<b>10-32 x 3/8" Phillips Flat Head Sc</b> 702281	c <b>rew 2</b> (4-pack)
D	DIM	<b>M4 x 12mm Phillps Pan Head S</b> 702096	<b>Gcrew 1</b> (4-pack)
E		<b>Dog Washer</b> 105189	2
F		<b>10-32 x 3/8" FPhMS w/Lock Pa</b> 705198	ntch 2



## How do I counterbalance my arm?

